Relationships and Growing Up Education





Year 1

Relationships Education

- 1) What is Relationships Education?
- 2) Why is Relationships Education important?
- 3) Age appropriate resources- What is covered in Relationships Education?
- 4) Our policy



1) What is Relationships Education?



Relationships Education in primary schools

- Part of PSHE
- Linked to safeguarding
- Statutory guidance used from September 2020
- •Range of topics: e.g. keeping clean, routine, good and bad touch, saying no, assertiveness, good friendships, self esteem, communicating



What is covered in Relationships Education in primary?

- •Families and people who care for me
- Caring friendships
- Respectful relationships
- Online relationships
- Being safe



Four main topics





Relationships Education themes Year 1

Respect Feelings Friendships

Differences Families and people who care for me


Keeping safe Confidence/ self esteem

Solving problems



2) Why is Relationships Education important?

What skills does it teach children?





Why is Relationships Education important?

- •Develop **confidence** in talking, listening and thinking about **feelings and relationships**.
- Are able to name parts of the body and describe how the body works.
- Have the skills, language and confidence to protect themselves.



Relationships Education and safeguarding

Universal language spoken by all

CSE and grooming – links to online safety

Appropriate and inappropriate touch

Promotes healthy relationships



Why do children learn about Relationships Education topics?

- Keeping safe
- Healthy friendships
- Families
- Stereotypes
- Body changes
- Healthy body image
- Saying no



Where do children and young people learn about Relationships Education related issues?

TV Magazines Radio

Music videos Gaming Parents

Siblings Peer <u>School</u>

Internet Disney Films



3) Age appropriate resources





PSHE- Summer Term- Relationships and Growing Up



Year 1

Vocabulary	
Friend	A person who is kind to you and who you like being with.
Compliment	When you say something nice about someone else
Achievement	A thing done successfully.
Pride	Feeling proud of something you have done.
Safe	Feeling protected from danger or harm.
Trusted adult	An adult who you have a good relationship with who you can talk to.
Qualities	A positive thing about a person.
Secrets	Something that is kept from others. There are good and bad secrets. If it makes you feel uncomfortable you should tell a trusted adult.
Help	When you make it easier for someone to do something.
Keeping clean	Washing your body.
Hygiene	When you look after the way you look and keep clean.
Healthy	When you have good health.
Family	People who look after you and take care of you.
Differences	Ways in which people are different to each other.
Grown	The process of changing from a baby to now.
Change	Ways in which we look and act differently over time.

What does PSHE stand for?

- Personal
- Social
- Health
- Economic

In PSHE lessons we have lots of whole class discussions and circle time where we display British Values and our 4 school values.

We follow ROCK ground rules for these lessons-Respect, Openness, Confidentiality, Kindness



R - Respect

O – Openness

C - Confidential

K - Kind



Children throughout the school learn the importance of staying safe through the message from NSPCC's Pantosaurus. The key message is that your body belongs to you. This understanding will help keep them safe and to value the importance of positive safe relationships with others. If they feel uncomfortable in any situation that involves their body, they must speak up and tell a trusted adult.

Key Learning

- To identify the qualities of a good friend
- To explain what a compliment is and why it is important
- · To recognise our achievements
- To identify places and people who make me feel safe.
- To explain why these places and people make us feel safe
- To explain why good friends are important and explore how to make new friends
- To understand good friendships and saying no
- To identify the people in my family, while recognizing that not all families look like mine
- To explain where I can get help and support

Relationships Education lessons

- To understand how to keep myself clean and healthy and explain why it is important
- To understand how I have grown and changed since birth
- To identify the people in my family, while recognising that not all families look like mine.
- To explain where I can get help and support.

PSHE

PSHE

What does PSHE stand for?

- Personal
- Social
- Health
- Economic





R - Respect

O – Openness

C - Confidential

K - Kind

LQ: Can I understand how to keep myself clean and healthy and explain why it is important?

I can:

 Identify ways to keep myself clean and healthy



Relationships and Growing up

Say "Hello" to

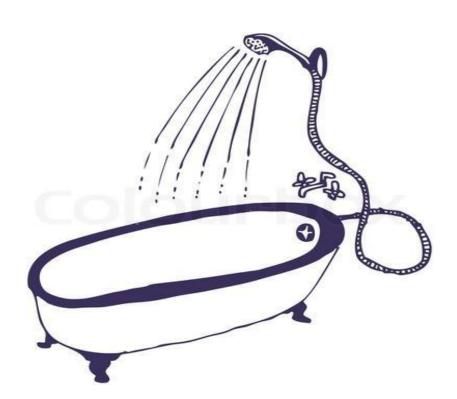




Hello Year 1 My name is Dirty Bertie!

I'm going to tell you about myself.

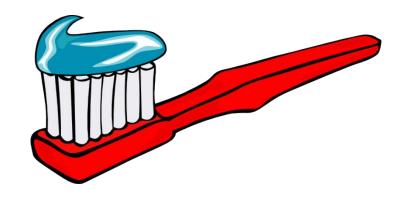
I don't like baths or showers...
YUK!







I never clean my teeth...
NO WAY!



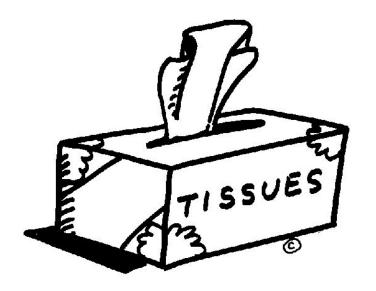
I don't bother washing my hands after I go to the toilet or before I eat...
WHY BOTHER?







I can't be bothered to use a tissue when I sneeze.. SO WHAT?



That's ok isn't it?

No?

Why not?

Can you help me please?



Why is it important to:

- Have a bath or a shower regularly?
- Brush our teeth twice a day?
- Wash our hands?
- Sneeze into a tissue?
- Is Bertie doing the right things? What should he be doing?

Activity

In groups create posters to tell Bertie what he should be doing. Draw pictures and write.









I can't be bothered to use a tissue when I sneeze.. SO WHAT?





Bertie's promise:

- 1.I will have a bath or shower when my parents tell me to.
- 2.I will clean my teeth after my breakfast and before I go to bed.
- 3. I will wash my hands after I go to the toilet and before I eat.
- 4. I will use a tissue when I sneeze.












Thank you for your help everyone!
I'm much cleaner and healthier now!



RGU Lesson 2

LQ: Can I understand how I have grown and changed since birth?

I can:

 Recognise how I have changed since I was born.



Relationships and Growing up

Growing up Changes

Think about some of the things you can do now that you could not do when you were babies.

Think about how you have changed since you started school.

You will continue to grow as children and then as adults. What things can only older children or adults do?

Babies

Babies can do nothing for themselves when they are first born

· How do we feed babies?





Toddler

 A toddler is a very young child who is just learning to walk.

Toddlers are a bit wobbly on their feet!





Children

- As babies grow they turn into toddlers, then children.
- · Children learn to do things for themselves.



What will the next stage be?

Activity

Draw a picture of yourself as a baby, toddler and child.



Could ask parents to share pictures.

LQ: Can I identify the people in my family, while recognising that not all families look like mine

Can I explain where I can get help and support?

I can:

- Explain who is in my family
- Recognise that all families look different.



Relationships and Growing up

Family

What does family mean?

Circle Time discussion

- ° Who in your family?
- ° Why are these people special to you?
- ° What sort of things do you do together?

<u>Activity</u>

Draw a picture of who is in your family.





Who can help?



If you are worried about something who could help?

On each finger write the name of someone you can talk to at home or school.

5) Our Policy

Using government guidance



Woodlands Academy policy

Click the link to view our Relationships and Growing up policy.

https://www.woodlands.ealing.sch.uk/wp-content/uploads/2021/04/Relationships-and-Growing-up-Policy-March-202159462.pdf

Visit the school website for information on Relationships Education.





